Barings Global Resources Fund



FUND FACTS

Fund Size (NAV USDm) 281.1

Inception Date
December 12, 1994

Domiciled Ireland, UCITS Fund

Dealing Frequency
Daily

Management Company Baring International Fund Managers (Ireland) Limited

Investment Manager
Baring Asset Management
Limited

Share Classes USD/EUR/GBP (distributing)

Distribution Frequency Annual

> Base Currency USD

Benchmark²
Free-float MSCI All Country
World Energy/Materials (Total
Net Return) Index

PORTFOLIO MANAGERS

Clive Burstow
19 years of experience

James Govan, CFA 21 years of experience

Piers Aldred, CFA 19 years of experience

FEBRUARY 2024 / FACTSHEET

- The Fund invests in a diversified portfolio of the securities of Commodity Producers, being companies engaged in the extraction, production, processing and/or trading of commodities such as oil, gold, aluminium, coffee and sugar.
- 2. The Fund is subject to risks, such as investment, equities and equity-related securities, liquidity, counterparty, currency risks and the risks of investing in small and mid-capitalisation companies.
- 3. The Fund's investment may be concentrated in the Commodity Producers and the value of the Fund may be more volatile. Investing in emerging markets may involve increased risks, including liquidity, currency/currency control, political and economic uncertainties, legal and taxation, settlement, custody and volatility risks.
- 4. The Manager integrates environmental, social and governance (ESG) information into the investment process, which may affect the Fund's investment performance and, as such, may perform differently compared to similar collective investment schemes.
- 5. The Fund may invest in derivatives for investment or efficient portfolio management purposes which may involve counterparty/credit, liquidity, valuation, volatility and over-the-counter transaction risks. Exposure to derivatives may lead to a high risk of significant loss by the Fund.
- 6. Dividends may be paid out of unrealised capital gains at the discretion of the Manager which would effectively represent paying dividend out of capital. This amounts to a return or withdrawal of part of an investor's original investment or any capital gains attributable to that original investment. Payment of dividends may result in an immediate reduction of the net asset value of the Fund per unit.
- 7. Investors may suffer substantial loss of their investments in the Fund.

OBJECTIVE

The investment objective of the Fund is to achieve long-term capital appreciation through investment in a diversified portfolio of the securities of Commodity Producers, being companies engaged in the extraction, production, processing and/or trading of commodities eg, oil, gold, aluminum, coffee and sugar.

STRATEGY

The Investment Manager believes that equity markets contain unrecognised growth potential and seeks to identify this through the analysis of a company's business model whilst incorporating wider economic and social governance trends, often referred to as fundamental analysis.

PERFORMANCE %	Class A (Net) ¹	Benchmark ²
February 2024	-0.44	1.66
3 Months	0.48	2.15
Year to Date	-2.44	-1.27
1 Year	-0.19	6.24
3 Years (Annualised)	5.86	9.36
3 Years (Cumulative)	18.64	30.80
5 Years (Annualised)	5.24	5.98
5 Years (Cumulative)	29.11	33.69

CALENDAR YEAR PERFORMANCE %	Class A (Net) ¹	Benchmark ²	
2023	2.92	8.38	
2022	9.61	7.30	
2021	16.88	25.52	
2020	-2.85	-11.01	
2019	17.55	16.57	

PAST PERFORMANCE IS NOT NECESSARILY INDICATIVE OF FUTURE RESULTS.

Source: Barings. An investment entails a risk of loss. Performance is shown in USD on a NAV per share basis, with gross income reinvested. If the investment return is denominated in currency other than USD/HKD, USD/HKD based investors are exposed to fluctuations in the exchange rate of the relevant currency against USD/HKD. Unless otherwise stated, all portfolio figures within this factsheet are as of the end of the month shown at the top of the front page.

- 1. Performance based on Class A USD Inc Share Class.
- 2. Benchmark: Free-float MSCI All Country World Energy/Materials (Total Net Return) Index from 31 March 2021, previously 60%/40% MSCI AC World Energy/MSCI AC World Material (Total Net Return) Index from 1 January 2020, previously 60% MSCI AC World Energy Index 40% MSCI AC World Materials Index (rebalanced monthly; gross dividends reinvested) from 3 March 2014. Please note that the use of a benchmark index is for comparative purposes only.

The fund name was changed as of 30 April 2018 from Baring Global Resources Fund to Barings Global Resources Fund. The investment objective of the Fund remains unchanged.

Barings Global Resources Fund



EQUITY PLATFORM¹

Barings manages USD381+ billion of equities, fixed income, real estate, and alternative assets globally

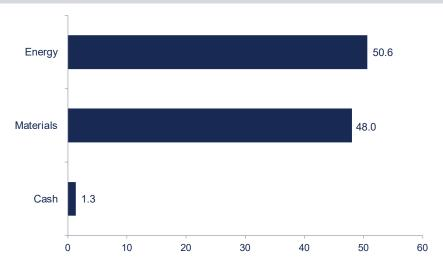
We focus on building highconviction, research-driven equity solutions for our clients. We have a long history of being early investors in new and established markets.

- Global Equities
- Emerging Markets Equities
- Small-Cap Equities

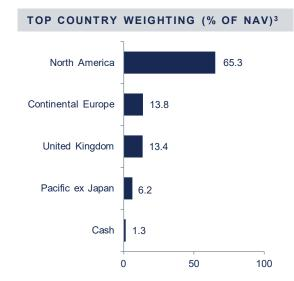
Equities investor base includes financial institutions, pensions, foundations and endowments and wholesale distributors


BARINGS GLOBAL RESOURCES FUND CHARACTERISTICS^{2,3} Number of Holdings 33 Active Share (%) 60.33 Off Benchmark (%) 1.04 Tracking Error (%) (3Y Ann) 5.47 Information Ratio (3Y Ann) -0.25Standard Deviation (3Y Ann) 18.11 Alpha (3Y Ann) -0.78 Beta (Ex Ante) 1.04 Av. Market Cap (USDb) 118.27

TOP SECTOR WEIGHTING (% OF NAV)3



TOP HOLDINGS (% OF	NAV)³
Linde	7.63
Exxon Mobil	6.67
Shell Plc	6.15
CRH public limited company	5.44
ConocoPhillips	5.18
BP	4.65
TotalEnergies SE	4.41
Chevron	4.26
BHP Group	4.05
Suncor Energy	4.02







Interim Report



Prospectus

- 1. Source: Barings, assets as of 31 December 2023.
- 2. Risk statistics based on gross performance.
- 3. As of 29 February 2024.



TO LEARN MORE PLEASE CONTACT YOUR LOCAL BARINGS TEAM

Asia-Pacific based enquiries:

apac.info@barings.com

CLASS A FEE SCHEDULE			CLASS A ACTIVE IDS		
Investment Size	Fees	Name	ISIN	Bloomberg	Lipper
Initial: £2,500/€3,500/USD5,000 Subsequent: £500/€500/USD500	Initial: up to 5.00% Annual Management Fee: 1.50%	EUR INC GBP INC USD INC	IE0004851352 IE00B4VBLG29 IE0000931182	BRGGLRE ID BRGLREA ID BRGGLRI ID	60013063 68035316 60000672

Please refer to prospectus for additional information. Please contact your distributor for all other share classes available for local subscriptions.

Note: ©2024 Morningstar. All Rights Reserved. The information contained herein: (1) is proprietary to Morningstar and/or its content providers; (2) may not be copied or distributed; and (3) is not warranted to be accurate, complete or timely. Neither Morningstar nor its content providers are responsible for any damages or losses arising from any use of this information. Past performance is no guarantee of future results.

This document is not intended as an offer or solicitation for the purchase or sale of any financial instrument. This document has been prepared for informational purposes only and is not intended to provide, and should not be relied on for, accounting, legal or tax advice.

Investment involves risks. Past performance is not indicative of future performance. Please refer to the offering documents for the details of the Fund and all the risk factors. Investors should not only base on this document alone to make investment decisions.

For Singapore Investors: The Fund is registered as a restricted foreign scheme in Singapore. The offering document of the Fund has not been registered as a prospectus with the Monetary Authority of Singapore. Accordingly, statutory liability under the Securities and Futures Act, Chapter 289 of Singapore (the "SFA") in relation to the content of prospectus would not apply. This document is only distributed to (i) institutional investors, and (ii) accredited investors and other relevant persons in Singapore in accordance with section 304 and 305 of the SFA, or any other applicable provision of the SFA. Barings Singapore Pte. Ltd. (202036975R)

This document is issued by Baring Asset Management (Asia) Limited. It has not been reviewed by the Securities and Futures Commission of Hong Kong.

Baring Asset Management (Asia) Limited - 35/F Gloucester Tower, 15 Queen's Road Central, Hong Kong

CONTACT US (Calls may be recorded and monitored): +852 2841 1411 www.barings.com